48 x 35 x 72 (1220 x 890 x 1830) • Fax on Demand #1031



FEATURES

- Shower stall
- Smooth wall finish
- Molded seats (2)
- Installed acrylic grab bar
- Molded toiletry shelves
- Slip-resistant textured bottom
- Center drain
- Gelcoat surface
- 5-year limited warranty

OPTIONS

- Grab bar reinforcement
- Factory installed assisted care grab bars
- Brass shower drain
- Shower door series L0517, LS531,

AQUATIC ADVANTAGE

- National distribution
- 5 manufacturing facilities
- Private fleet
- Centralized customer service
- Field support
- 24-hour fax-on-demand

COLOR & TRIM OPTIONS

Stock	Premium
Almond	Black
Biscuit	Mexican Sand
Bone	Sand Bar
Linen	
Sterling Silver	
White	





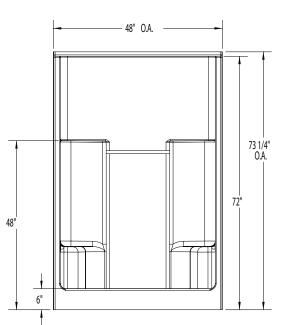


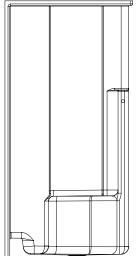
Fax on Demand #1031

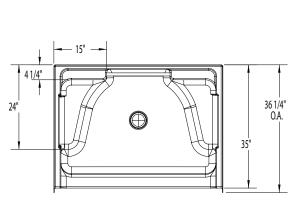
1483SG

48 x 35 x 72 (1220 x 890 x 1830) inches (mm)









FEATURES Ibs (kg)

Dimensional Tolerance ± %". Dimensions needed for site preparation should be measured from the unit. Aquatic assumes no responsibility for preparatory work.

Model #	Material	Wall Finish	Pieces	Drain	Seat	Net Wt.	Pkg. Wt.
Shower #1483SG	Gelcoat	Smooth	1	Center	2 seats	109 (49)	114 (52)

DIMENSIONS

Specifications	inches (mm)
Width: Overall / Net	48 (1220)
Depth: Overall / Net	36 ¼ (920) / 35 (890)
Height: Overall / Net	73 ¼ (1860) / 72 (1830)
Enclosure Opening	43 ¾ (1110)
Skirt Height	6 (150)
Drain Rough-In (from Back Wall)	15 ¾ (400)
Drain Rough-In (from Side Wall)	24 (610)
Drain: Diameter / Clearance	3 1/4 (85) / 3/4 (20)

FRAMING DIMENSIONS inches (mm)

Туре	D Depth	W Width	H Height	Α	В	С
Alcove	36 ¼ (920)	48 1/8 (1220)	-	Box Out	24 (610)	15 3/4 (400)

