60 x 35 x 75 (1525 x 890 x 1905) • Fax on Demand #1046



FEATURES

- Shower stall
- Smooth wall finish
- Molded seats (2)
- Molded toiletry shelves
- Above-floor rough
- Slip-resistant textured bottom
- Center drain
- Gelcoat surface
- 5-year limited warranty

OPTIONS

- Grab bar reinforcement
- Factory installed assisted care grab bars
- Brass shower drain
- Shower door series L0517

AQUATIC ADVANTAGE

- National distribution
- 5 manufacturing facilities
- Private fleet
- Centralized customer service
- Field support
- 24-hour fax-on-demand

COLOR & TRIM OPTIONS

Stock	Premium
Almond	Black
Biscuit	Mexican Sand
Bone	Sand Bar
Linen	
Sterling Silver	
White	







Fax on Demand #1046

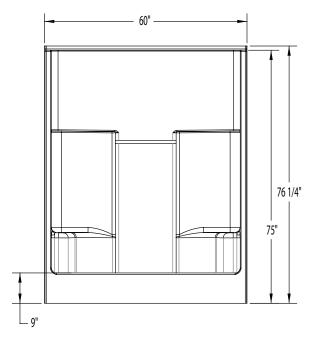
1603SGM

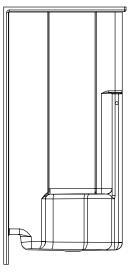
60 x 35 x 75 (1525 x 890 x 1905) inches (mm)

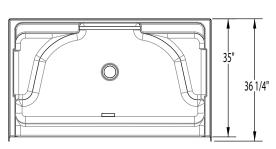












FEATURES Ibs (kg) Dimensional Tolerance ± %". Dimensions needed for site preparation should be measured from the unit. Aquatic assumes no responsibility for preparatory work.

Model #	Material	Wall Finish	Pieces	Drain	Seat	Net Wt.	Pkg. Wt.
AFR Shower #1603SGM	Gelcoat	Smooth	1	Center	2 seats	123 (56)	128 (58)

DIMENSIONS

Specifications	inches (mm)		
Width: Overall / Net	60 (1525)		
Depth: Overall / Net	36 ¼ (920) / 35 (890)		
Height: Overall / Net	76 ¼ (1935) / 75 (1905)		
Enclosure Opening	55 ¾ (1415)		
Skirt Height	9 (230)		
Drain Rough-In (from Back Wall)	15 ¾ (400)		
Drain Rough-In (from Side Wall)	30 (760)		
Drain: Diameter / Clearance	3 1/4 (85) / 3 3/4 (95)		

FRAMING DIMENSIONS inches (mm)

Туре	D Depth	W Width	H Height	А	В	С
Alcove	36 ¼ (920)	60 1/8 (1525)	_	Box Out	30 (760)	15 3/4 (400)

