# SYMMONS® Allura™

# **Lavatory Faucet SLC-4712**

# **Installation and Service Instructions**



#### **Model Numbers**

SLC-4712 Lavatory faucet with chrome finish and pop-up drain

#### Alternate Finish Code

append to part numbers when applicable

-STN Satin Nickel

-- Chrome (standard)

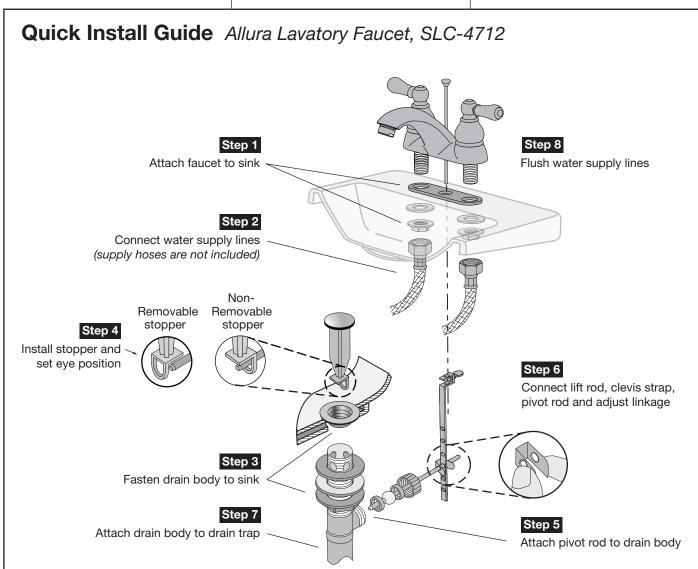
### **Tools & Materials**



## Meed Help?

Symmons customer service: (800) 796-6667, (781) 848-2250 customerservice@symmons.com Mon - Fri 8:00 am - 7:30 pm EST

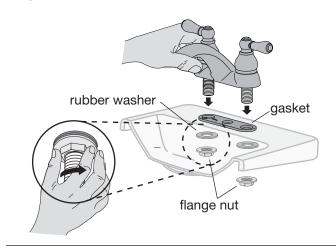
- www.symmons.com/service
- Technical help
- Product information
- Warranty policy.



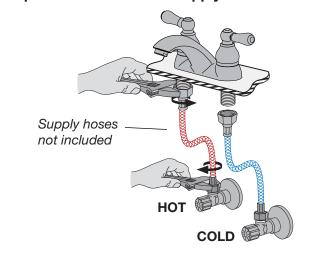
# **Installation Instructions**

**Caution:** If replacing an older faucet ensure water supply is turned OFF before removing. Then turn faucet control valves ON to relieve water pressure.

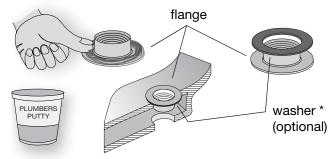
Step 1 Attach faucet to sink



Step 2 Connect water supply lines



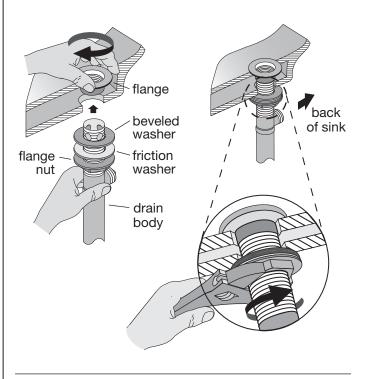
Step 3 Seat flange into sink drain opening



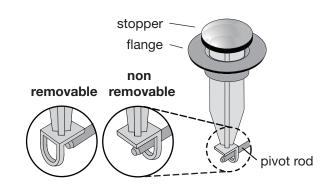
\* use included washer only for when plumbers putty is not available

\* Note: *Washer* included with faucet should only be used when plumbers putty is not available.

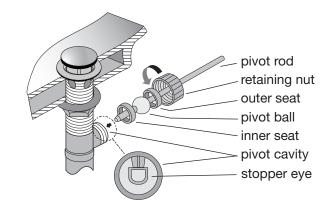
Step 4 Attach drain body to flange



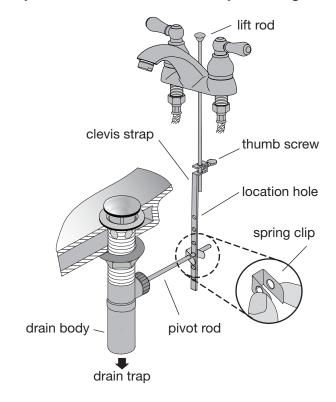
Step 5 Install stopper and set eye position



Step 6 Attach pivot rod to drain body

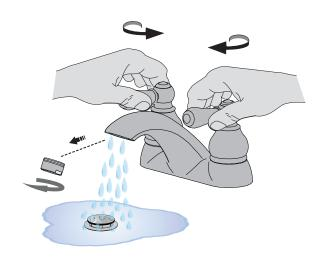


Step 7 Connect lift rod and adjust linkage



Step 8 Attach drain body to drain trap

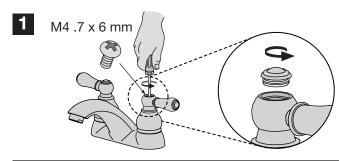
Step 9 Flush water supply lines

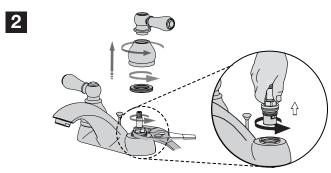


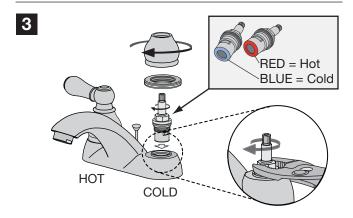
#### Care of faucet finish

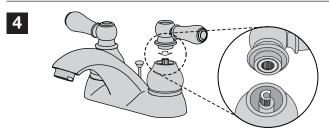
Clean finish area by using mild soap and water or non-abrasive cleaners and then rinse immediately. A non-abrasive wax may be used to preserve finish area.

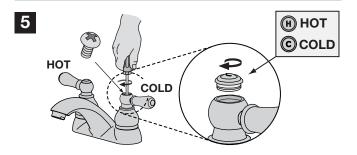
## Valve cartridge replacement

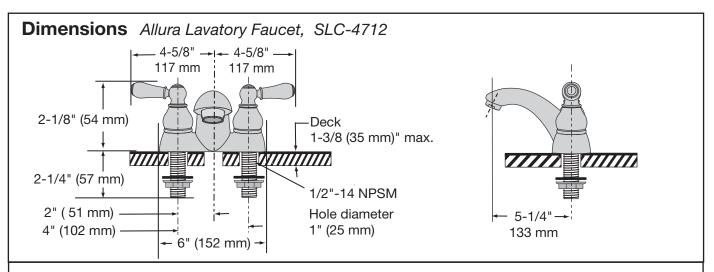




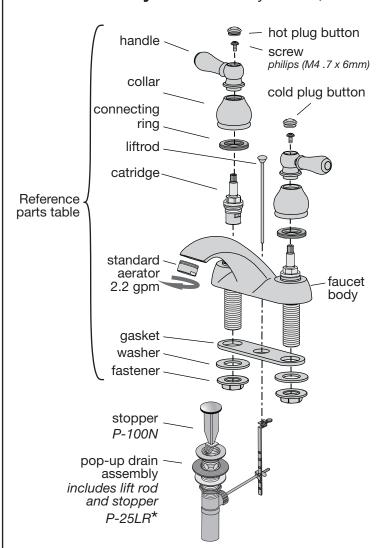








# Parts Assembly Allura Lavatory Faucet, SLC-4712



Replacement Parts	
Part Number	Item
LN-576 (hot) <i>OFF</i> = <i>CW</i>	connecting ring valve cartridge
LN-577 (cold) OFF = CCW	Hot = RED Cold = BLUE
LN-582	gasket (1) washer (2) fastener (2)
LN-579*	hot & cold plug buttons (2) screw (1) handle (1)
	collar (1)
LN-581*	hot & cold plug buttons (2)
LN-15* FLR-110-1.5* FLR-110-1.0*	aerator flow rates 2.2 gpm (8.3L/min) 1.5 gpm (5.7L/min) 1.0 gpm (3.8L/min)

<sup>\*</sup> Note: When ordering parts for faucets with an optional decorative finish, append appropriate three letter finish suffix code to part numbers marked with an asterisk (\*).

#### Ordering replacement parts:

Call Symmons customer service at (800) 796-6667, (781) 848-2250 M-F 8:00 am - 7:30 pm EST or check our website at www.symmons.com for a list of Symmons distributors.

Symmons Industries, Inc. • 31 Brooks Drive • Braintree, MA 02184 (800) 796-6667, (781) 848-2250 • Fax (800) 961-9621, (781)664-1300 Website: www.symmons.com • Email: customerservice@symmons.com

