

GENERAL

Highest quality sink formed of #18 (1.2mm) gauge, type 304 (18-8) nickel bearing stainless steel with e-dock. Top mount.

DESIGN FEATURES

Bowl Depth: 10-1/8" (257mm)

Coved Corners: 1-3/4" (44mm) vertical and horizontal radius.

Rim Height: 3/16" (9mm)

Finish: Exposed surfaces are hand polished to a Lustrous

Highlighted Satin finish.

Underside: Fully undercoated to dampen sound and reduce

condensation. DLR191910EK underside is fully protected by heavy duty Sound Guard® undercoating.

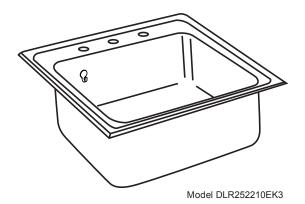
e-dock sinks have been designed to allow stainless steel accessories to be magnetically positioned on any of the four sidewalls of the sink. Each e-dock sink is shipped with the stainless steel hook accessory (LKEKHOOK). Additional e-dock accessories are available.

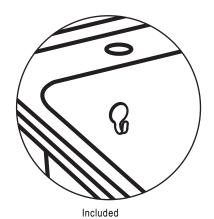
Patent Pending

OTHER

Drain opening: 3-1/2" (89mm)

Sink complies with ASME A112.19.3-2008 / CSA B45.4-08.





e-dock ACCESSORIES*

Model	Description		Overall	Material	
Number	Description	L	W	D	iviaterial
LKEKSPONGE	Sponge Holder	3-1/2 (89mm)	1-1/4 (32mm)	3-1/8 (79mm)	Stainless Steel
LKEKLEDGE	Ledge	2-5/8 (67mm)	3-1/2 (89mm)	3-7/8 (98mm)	Stainless Steel
LKEKHOOK	Hook	1-3/4 (44mm)	1-1/8 (29mm)	2-7/16 (62mm)	Stainless Steel
LKEKUTENSIL	Utensil Holder	3 (76mm)	2-1/2 (51mm)	5-3/8 (137mm)	Stainless Steel
LKDEK35	Disposal Cover	2-11/16 (68mm)	2-11/16 (68mm)	1-1/4 (32mm)	Stainless Steel

^{*}Furnished with magnet (LKEKMAGNET)



LKEKSPONGE I KEKI EDGE



I KEKHOOK

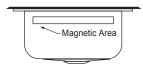


LKEKUTENSIL



LKDFK35





All four sides of sink

Warning: This product contains magnets. Keep away from credit cards, computer hard drives, magnetic I.D. cards, and other magnetic media. Magnets may interfere with medical devices such as pacemakers. Consult your physician before use. Pinch hazard - magnets can jump out of your hands and snap together from a surprising distance before you realize what's happening.

In keeping with our policy of continuing product improvement. Elkay reserves the right to change product specifications without notice. Please visit elkayusa.com for most current version of Elkay product specification sheets.

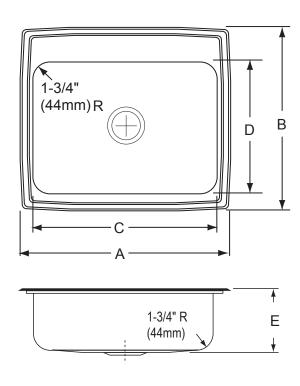
This specification describes an Elkay product with design, quality and functional benefits to the user. When making a comparison of other producers' offerings, be certain these features are not overlooked.



SINK DIMENSIONS*

	Overall L W		Inside Bowl		Cutout in Countertop [1 ¹ / ₂ " (38mm)		No. of 1 ¹ /2" (38mm)	Minimum	
Model Number	Δ	B B	C	W D	D F	Radius	Corners] W	Dia. Faucet Holes 4" (102mm) Center	Cabinet Size
DLR191910EK	19 ¹ / ₂ (495mm)	19 (483mm)	16 (406mm)	13 ¹ / ₂ (343mm)	10-1/8 (257mm)	18-7/8 (479mm)	18-3/8	1, 2, MR2, 3, OS4	24 (610mm)
DLR252210EK	25 (635mm)	22 (559mm)	21 (533mm)	15 ³ / ₄ (400mm)	10-1/8 (257mm)	24-3/8 (619mm)	21-3/8 (543mm)	1, 2, MR2, 3, 4, 5	30 (762mm)

^{*}Length is left to right. Width is front to back.



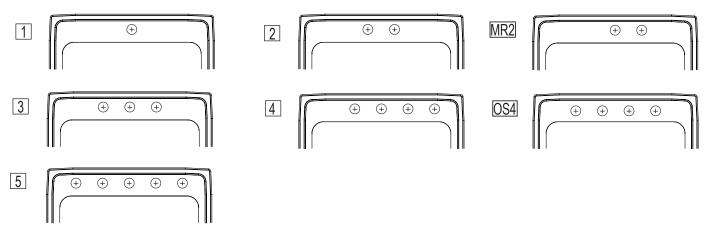
Silicone Caulk (Not Furnished) Countertop

Screw

Hole Drilling Configurations

Sink

1-1/2" (38mm) Diameter Faucet Holes on 4" (102mm) Centers



In keeping with our policy of continuing product improvement, Elkay reserves the right to change product specifications without notice. Please visit elkayusa.com for most current version of Elkay product specification sheets.

This specification describes an Elkay product with design, quality and functional benefits to the user. When making a comparison of other producers' offerings, be certain these features are not overlooked.