MOEN® COMMERCIAL

FAUCET DESCRIPTION

- Fixed mount vandal proof showerhead Metallic spray face and shell
- Brass swivel ball assembly
- Adjustable spray angle*
- *(Only by serviceable professional installer) •

FLOW

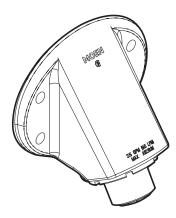
Designed to deliver 2.5 gpm (9.5 L/min) at 80 psi • **STANDARDS**

• Designed and manufactured to comply with the requirements of: ASME A112.18.1/CSA B125.1 and all requirements referenced therein

WARRANTY

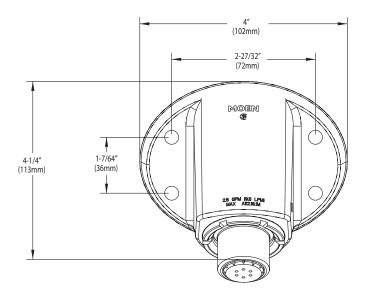
Warranted for 5 years against material or manufacturing defects

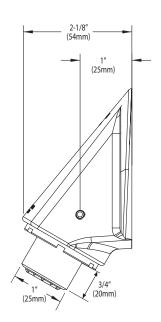
Specifications



VANDAL PROOF SHOWERHEAD

Model: 8292





CRITICAL DIMENSIONS

(DO NOT SCALE)