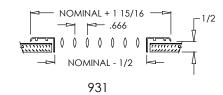
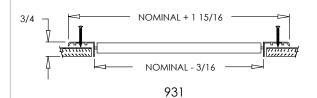


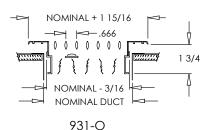
Commercial Submittal

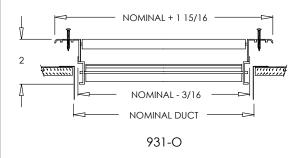
Single Deflection Adjustable Steel Blade Grille (blades parallel to longest dimension)

MODEL: 931









Standard Features:

- Single deflection surface mount grille with adjustable steel blades
- Blades are parallel to longest dimension
- Provides 2-way airflow on one plane
- Nylon bushings on adjustable blades prevent metal on metal rattle
- Countersunk mounting holes with color matching Phillips Posidriv screws
- Available in even sizes up to 36"x24"
- Rust resistant pre-coat with durable powder finish
- Soft White

Options:

Recessed screwdriver operated Opposed Blade Damper (931-0) 2" ADC compliant round collar with bead for ease of installation (square sizes only)

T-20 Tamper Proof Screws

Finishes:

STANDARD COLORS

Soft White
Driftwood Tan





Additional Information:

Project / Location:
Engineer:
Architect:
Contractor:

	lotes

-