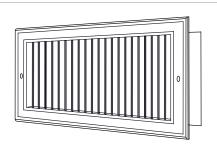
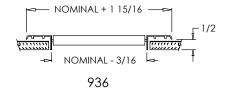


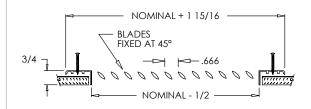
Commercial Submittal

Steel Blade Grille with 45° Fixed Blades (blades parallel to shortest dimension)

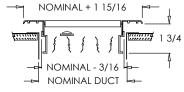
MODEL: 936



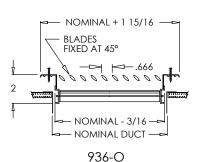




936



936-O



Standard Features:

- Surface mount fixed blade grille with steel blades at 45°
- · Blades are parallel to shortest dimension
- Blades spaced at 2/3"
- · Countersunk mounting holes with color matching Phillips Posidriv screws
- Available in even sizes up to 36"x24"
- Rust resistant pre-coat with durable powder finish
- · Soft White

Options:

Recessed screwdriver operated Opposed Blade Damper (936-0) 2" ADC compliant round collar with bead for ease of installation (square

T-20 Tamper Proof Screws

Finishes:

STANDARD COLORS

Soft White

DESIGNER COLORS Black

Aluminum Paint

Coffee Tan Warm White

☐ Glossy White



Additional Information:

Project / Location: Engineer:

Architect: Contractor:

Submittal Notes

-		