





With Western the water savings are significant and maintenance is minimal.

Our customers tell us it's "The Best Flushing Toilet in America!"

- Elongated ADA bowl.
- Up to 40% water savings over conventional 1.6 gpf toilets.
- Sani-Glazed trapway gives years of sanitary, trouble free use.
- Full size water surface and seal for a clean and sanitary bowl.
- Quick-Install tank to bowl fittings speed installation and helps reduce potential leaks.
- Front mount color-matched handle.
- Also available with 10" & 14" rough-in.
- Available in White, Ivory Bone and Cashmere.
- Seat not included.
- All Western products are IAPMO tested and meet or exceed standards.
- Certified by IAPMO to meet or exceed the EPA WaterSense standards.



For more information please contact us toll-free:

877-WPWORKS (979-6757)

US Sales and Service

Phone 562.229.0910 • Fax 562.229.0930

www.westernpottery.com • Email: info@westernpottery.com

14405 Best Avenue • Norwalk, California 90650

## B872 / T8ULF-HET 1.28 gpf

## **PHYSICAL PROPERTIES**

Model: B872 / T8ULF-HET

Water Surface: 8.22" x 10.43"

Water Seal: 2.55"

Trapway Ball Pass: 2.00"

Trapway Diameter: 2.00"

Water Consumption: 1.28 gpf / 4.80 lpf

Shipping Weight: 54 lbs., bowl

28.4 lbs., tank

Shipping Cube: 5.21 ft., bowl

1.47 ft., tank

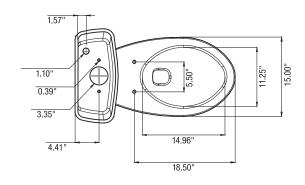
Minimum Rough-in: 11"

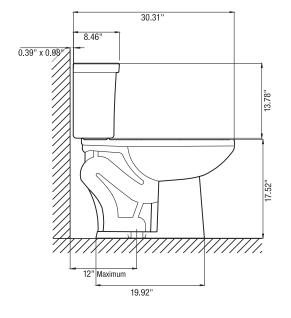
Fill Valve: A1251061

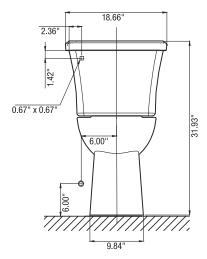
Flush Valve: A2103

Tank Lever: A5103

Flapper No: RA21020100000







IMPORTANT: These dimensions are nominal and vary within the range of tolerances established by ASME standard A112.19.2.



For more information please contact us toll-free:

877-WPWORKS (979-6757)