

# D511030TC / D501530TC

Tub & Shower Trim Kit / Shower Only Trim Kit

## **SPECIFICATIONS**



#### Features/Benefits

- 1.75 gpm (6.6 L/min) Maximum Flow Rate @80psi
- Includes Treysta™ Pressure Balance Ceramic Disc Cartridge
- Requires Treysta<sup>™</sup> Rough-In Valve, G00GS500 Series (Horizontal Inputs) or G00GS520 Series (Vertical Inputs)
- Diverter on Tub Spout
- Includes Single-Function Mono Chic Showerhead, D460057
- 6" Metal Shower Arm
- Accommodates Standard, Back-to-Back, and Thin Wall Installations



### **Available Color/Finishes**

#### Standards & Certifications Flow Rate



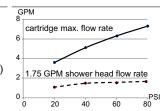
Color Description

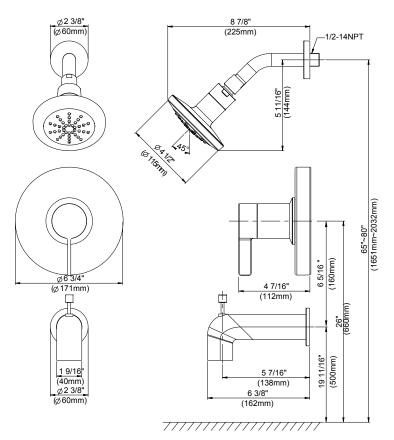
Chrome

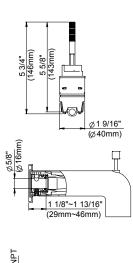
Please see danze.com or current price list for available finishes. Finish is defined by additional suffix.

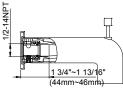












Q,	hmitts	l Infor	mation.
וכ	101111117	41 1111()1	HIMIOH

Name: Location: Contractor: Contact #: