



GENERAL

Elkay Quartech sinks are molded from finely ground natural quartz and high performance acrylic resins into a finished product that exceeds customer expectations. The material offers antimicrobial product protection achieved through the use of silver dispersed throughout the matrix. Non-porous, easy to clean, and resistant to strains, the Quartech sinks are also durable and scratch resistant. The sinks are naturally sound deadened and heat resistant to 550° with the color consistent throughout the material. An integrated shelf adjacent to the sink compartment offers additional space for food preparation.

DESIGN FEATURES

Bowl Depth: 8" (203mm). Rim Height: 3/8" (10mm). Material: Elkay Quartech.

Color Options with natural accents: Black (BK), Husk (HK), Java

(JV) or White (WH).

Reversible design, sink can be rotated so work area is on the

left.

OTHER

Drain Opening: 3-1/2" (89mm).

These sinks comply with ANSI Z124.6 and CSA B45-02.

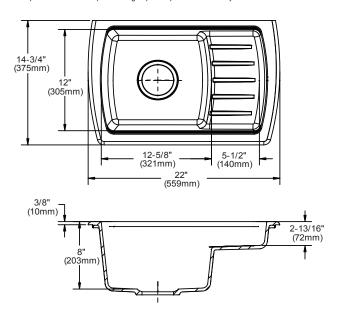


These sinks are listed by the International Association of Plumbing and Mechanical Officials as meeting the requirements of the Uniform Plumbing Code.

SINK DIMENSIONS*

Model Overall		Inside Bowl			Cutout in Countertop	Minimum Cabinet	
Number	L	W	L	W	D	L W	Size
ELQTU2218BK	22 (559mm)	14 ³ / ₄ (375mm)	12 ⁵ / ₈ (321mm)	12 (305mm)	8 (203mm)		27 (686mm)
ELQTU2218WH	22 (559mm)	14 ³ / ₄ (375mm)	12 ⁵ / ₈ (321mm)	12 (305mm)	8 (203mm)	See Sink	27 (686mm)
ELQTU2218HK	22 (559mm)	14 ³ / ₄ (375mm)	12 ⁵ / ₈ (321mm)	12 (305mm)	8 (203mm)	Template**	27 (686mm)
ELQTU2218JV	22 (559mm)	14 ³ / ₄ (375mm)	12 ⁵ / ₈ (321mm)	12 (305mm)	8 (203mm)		27 (686mm)

^{*}Length is left to right. Width is front to back.
**Template and countertop mounting clips are packed with every sink



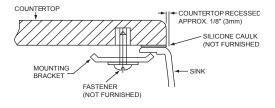
In keeping with our policy of continuing product improvement, Elkay reserves the right to change product specifications without notice. Please visit elkayusa.com for most current version of Elkay product specification sheets.

This specification describes an Elkay product with design, quality and functional benefits to the user. When making a comparison of other producers' offerings, be certain these features are not

Model ELQTU2218

Installation Profile

The template provides the only type of installation recommended by Elkay.




elkayusa.com



OPTIONAL ACCESSORIES*

			Overa		
Model Number	Description	L	W	Depth/Thickness	Material/Finish
LKKDT35	Drain	Fits 3	1/2" (89mm)	Drain Opening	Chrome Plated
LKD35XX	Drain	Drain Fits 3 1/2" (89mm) Drain Opening			Polymer
LKS35XX	Drain	Fits 3	1/2" (89mm)	Drain Opening	Polymer
LKPS913SS	Prep Shelf	9-11/16" (246mm)	12-1/4" (311mm)	1/4" (6mm)	Polished Stainless Steel
LKVBG1312SS	Bottom Grid	10-5/8" (270mm)	9-5/8" (244mm)	1-1/8" (29mm)	Polished Stainless Steel
LKCB914HW	Cutting Board	9" (229mm)	13-5/8" (346mm)	3/4" (19mm)	Hardwood

^{*}Length is left to right. Width is front to back.







LKPS913SS LKVBG1312SS

LKCB914HW